

## Tuesday, November 15, 2016

#### FX Themes/Strategy/Trading Ideas

- The dollar continued to make inroads against the majors on Monday with the DXY trading briefly above the 100.00 level (US 10y UST yield high of 2.302%) before consolidating slightly into late NY.
- Going ahead, while the broad dollar may pause for breath and capitulate in the short term, it remains to be seen if the market's single minded pursuit of USD strength on the back of firmer UST yields (and policy dichotomy) will continue to extend unabated. On this front, note that FF futures implied odds of a Dec FOMC rate hike now stand at 92%.
- For clues on further dollar prospects, markets will be confronted with a swath of **Fed speakers** today including Rosengren (1300 GMT), Tarullo (1405 GMT), Fischer (1830 GMT) and Kaplan (1830 GMT).
- Elsewhere, background concerns towards EM growth prospects and EM/Asia bonds may continue to endanger the respective bond markets, sustaining expectations of capital outflows. In our view, EM-related jitters remain apparent with risk premiums continuing to push wider on Monday and the FXSI (FX Sentiment Index) lifting higher within Risk-Neutral territory on Monday.

### Asian FX

- The ACI (Asian Currency Index) may sit on slightly lower ground intra-day pending further directionality in the DXY and the state of the current global rout.
- SGD NEER: The SGD NEER is firmer on the day at around -0.52% below its perceived parity (1.4048) as the broad USD paused for breath into late NY. Note however that NEER-implied USD-SGD thresholds are still higher on the day and background expectations may be for the NEER to range within 0.50% (1.4116) and -1.00% (1.4187) intra-day. As noted yesterday, if the pair manages to base build around the 1.4105 region, scope for 1.4195 may remain on the cards if the DXY continues to climb.

Corporate FX & Structured Products Tel: 6349-1888 / 1881 Fixed Income & Structured Products Tel: 6349-1810

Investments & Structured Product Tel: 6349-1886

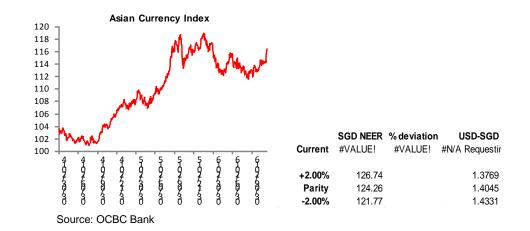
Interest Rate Derivatives Tel: 6349-1899

Treasury Research & Strategy Tel: 6530-4887

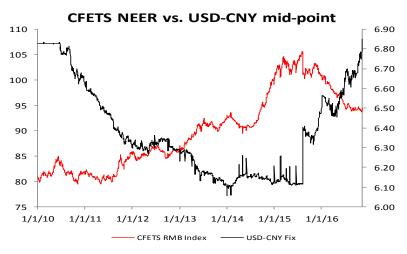
Emmanuel Ng +65 6530 4073

ngcyemmanuel@ocbc.com





 CFETS RMB Index: While the PBOC may have loosened slightly the reins on the CNY and CNH on the spot, the USD-CNY mid-point this morning continued to exhibit some restraint and came in at a lower than expected 6.8495. Meanwhile, the CFETS RMB Index slipped slightly to 94.24 from 94.33 on Monday. In the interim, a near term anchor for the Index may rest around 94.00, perhaps until better clarity can be had from the incoming US administration.



Source: OCBC Bank, Bloomberg

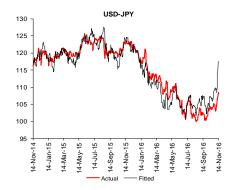






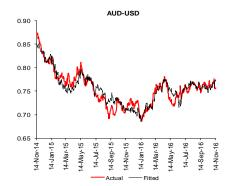
**EUR-USD** With the ECB's Constancio referring to subdued core inflation in the EZ, the EUR-USD may remain top heavy in the near term. Look to the ECB's Nowotny (1800 GMT) for further potential guidance today. Meanwhile, short-term implied valuations remain unambiguously soft for the pair with the 1.0700 zone seen as a crucial support.

Source: OCBC Bank

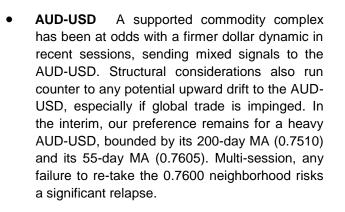


**USD-JPY** Sensitivity to US yield developments and discretionary USD strength in general remains significant for the USD-JPY. At this juncture, the 200day MA (106.49) may serve as a distant support on any pullbacks while a key 200-week MA (108.47) may cap pending a reassessment.

Source: OCBC Bank



Source: OCBC Bank



GBP-USD 1.60 1.55 1.50 1.45 1.40 1.35 1.30 1 25 1.20 1 15 14-Jan-15 14-Nov-1 14-Sep-1 14-Mar-1 14-Jul-1 14-Jul- ' 14-Sep-14-Mar-14-May-4-Nov-4-May-14-Nov-14-Jan-Fitted

Source: OCBC Bank

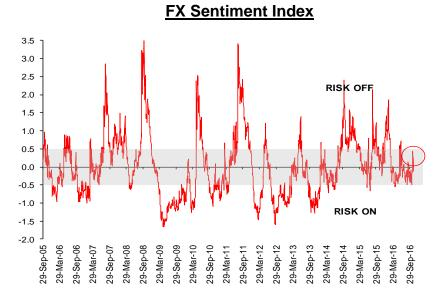
• **GBP-USD** The BOE's Carney is scheduled on the wires at 1000 GMT while we note short-term valuations continue to be weighed, portending a continued fading of the recent resilience of the pound for another session. Preference to fade upticks towards 1.2600 for 1.2400.





 USD-CAD The USD-CAD is still perceived to be buoyant given its unfortunate geographical location and with crude still soggy. Short-term valuations remain buoyant and persistence above 1.3500 risks a move towards 1.3730.

Source: OCBC Bank



Source: OCBC Bank

				1	<u>IM Co</u>	orrela	tion	Matr	<u>'ix</u>			
Security	DXY	USGG10	CNY	SPX	MSELCA	CRY	JPY	CL1	VIX	ITRXEX	CNH	EUR
DXY	1.000	0.614	0.741	0.809	-0.048	-0.032	0.810	0.043	-0.772	0.017	0.631	-0.975
CHF	0.826	0.901	0.823	0.751	-0.435	-0.439	0.934	-0.438	-0.519	0.388	0.844	-0.832
SGD	0.820	0.148	0.255	0.705	0.426	0.487	0.476	0.446	-0.901	-0.325	0.221	-0.874
JPY	0.810	0.921	0.910	0.721	-0.509	-0.498	1.000	-0.521	-0.399	0.417	0.909	-0.789
CNY	0.741	0.878	1.000	0.525	-0.595	-0.627	0.910	-0.596	-0.213	0.434	0.943	-0.636
CNH	0.732	0.508	0.530	0.460	-0.147	-0.083	0.603	0.000	-0.486	0.410	0.357	-0.703
USGG10	0.687	0.777	0.679	0.513	-0.460	-0.414	0.841	-0.424	-0.334	0.571	0.710	-0.715
TWD	0.631	0.908	0.943	0.528	-0.691	-0.678	0.909	-0.698	-0.161	0.407	1.000	-0.629
CAD	0.614	1.000	0.878	0.558	-0.739	-0.709	0.921	-0.675	-0.186	0.624	0.908	-0.547
IDR	0.520	0.882	0.788	0.413	-0.756	-0.756	0.787	-0.685	-0.081	0.765	0.745	-0.459
MYR	0.519	0.914	0.736	0.508	-0.717	-0.699	0.825	-0.637	-0.148	0.733	0.734	-0.471
KRW	0.503	0.879	0.852	0.368	-0.804	-0.760	0.841	-0.745	0.021	0.684	0.865	-0.394
PHP	0.455	0.866	0.813	0.209	-0.839	-0.777	0.752	-0.772	0.077	0.794	0.810	-0.326
THB	0.409	0.717	0.805	0.100	-0.676	-0.715	0.663	-0.757	0.119	0.481	0.831	-0.365
CCN12M	0.396	0.031	0.133	0.108	0.166	0.074	0.123	0.137	-0.270	0.140	-0.076	-0.363
INR	0.384	0.707	0.533	0.292	-0.567	-0.542	0.678	-0.558	-0.090	0.761	0.584	-0.424
GBP	0.032	0.686	0.504	0.137	-0.774	-0.872	0.520	-0.838	0.290	0.658	0.629	-0.142
NZD	-0.698	-0.145	-0.198	-0.436	-0.342	-0.418	-0.388	-0.374	0.707	0.063	-0.138	0.699
AUD	-0.717	-0.505	-0.499	-0.383	0.149	0.053	-0.595	0.092	0.495	-0.271	-0.486	0.695
EUR	-0.975	-0.547	-0.636	-0.868	-0.048	-0.061	-0.789	-0.02	0.861	0.074	-0.629	1.000

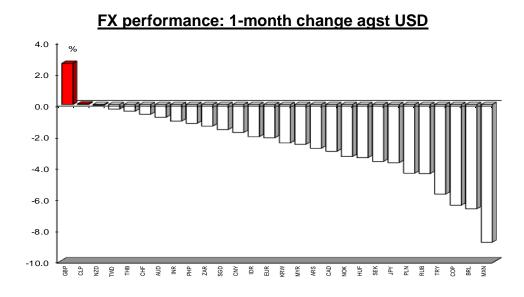
Source: Bloomberg



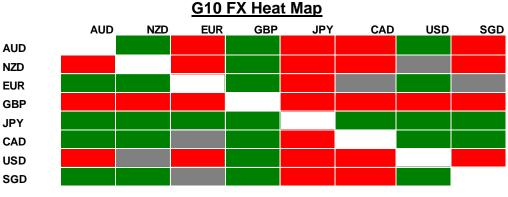
### Immediate technical support and resistance levels

	S2	S1	Current	R1	R2
EUR-USD	1.0709	1.0734	1.0765	1.0800	1.1079
GBP-USD	1.2071	1.2400	1.2498	1.2500	1.2601
AUD-USD	0.7508	0.7517	0.7566	0.7600	0.7609
NZD-USD	0.7035	0.7100	0.7128	0.7200	0.7224
USD-CAD	1.3239	1.3500	1.3531	1.3582	1.3589
USD-JPY	107.00	107.83	107.89	108.00	108.54
USD-SGD	1.3772	1.4100	1.4118	1.4133	1.4180
EUR-SGD	1.5100	1.5105	1.5199	1.5200	1.5243
JPY-SGD	1.3041	1.3081	1.3087	1.3100	1.3331
GBP-SGD	1.7392	1.7600	1.7646	1.7700	1.7738
AUD-SGD	1.0525	1.0600	1.0682	1.0700	1.0752
Gold	1211.00	1223.90	1227.40	1282.38	1288.42
Silver	16.87	17.00	17.04	17.10	17.66
Crude	42.20	43.70	43.72	43.80	46.55

Source: OCBC Bank

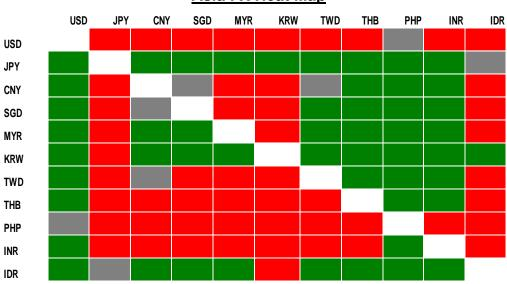


Source: Bloomberg



Source: OCBC Bank





# Asia FX Heat Map

Source: OCBC Bank



<u>FX Trade Ideas</u>										
	Inception		B/S	Currency	Spot Target Stop/Trailing stop			Rationale		
	TACTICAL									
1	26-Oct-16		В	USD-CAD	1.3356	1.3635	1.3210	Softening crude, dovish BOC, potential USD strength		
2	14-Nov-16	6 B		USD-SGD	USD-SGD 1.4172 1.4375 1.4070		1.4070	USD strength and EM jitters post-US elections		
	STRUCTURA	AL.								
3	07-Mar-16		в	AUD-USD	0.7412	0.7955	0.7135	Potential risk appetite, abating global growth concerns, static Fed expectations		
4	25-Oct-16		в	USD-SGD	1.3919	1.4630	1.3560	Bullish dollr prospects, negative space for SGD NEER		
	RECENTLY	CLOSED								
	Inception	Close	B/S	Currency	Spot		Close	Rationale	P/L (%	
1	07-Oct-16	19-Oct-16	В	USD-CAD	1.3256		1.3104	Correlation breakdown between CAD and crude, USD support	-1.15	
2	04-Jul-16	19-Oct-16	S	USD-JPY	102.58		103.88	Yield differentials to wiegh on the pair, esp if Fed hesitates	-1.59	
3	12-Oct-16	19-Oct-16	S	AUD-USD	0.7585		0.7690	"Yield" may be subjugated by dollar	-1.38	
4	18-Feb-16	24-Oct-16	в	EUR-USD	1.1137		1.0880	Growing suspicion that the Fed will hesitate	-3.14	
5	27-Oct-16	28-Oct-16	в	AUD-USD	0.7618		0.7587	Supportive risk appetite, metals, positioning, and positoning	-0.38	
6	05-Oct-16	03-Nov-16	S	EUR-USD	1.1222		1.1125	Fade ECB-taper talk, potential US resilience	+1.00	
7	12-Oct-16	04-Nov-16	S	GBP-USD	1.2271		1.2464	Fade GBP-USD upticks	-1.50	
8	25-Aug-16	07-Nov-16	в	USD-SGD	1.3527		1.3866	Moderating net inflows in Asia, potential for broad USD uptick	+2.39	
9	08-Nov-16	09-Nov-16	в	AUD-USD	0.7708		0.7610	Accumulating risk appetite despite USD resilience	-1.29	
10	06-Oct-16	09-Nov-16	в	USD-JPY	103.48		101.70	Sensitivity to USD dynamics, yield differentials, sanguine risk	-1.60	
								Jan-Oct 2016 Return	+3.91	

FX Trade Ideas

Source: OCBC Bank



This publication is solely for information purposes only and may not be published, circulated, reproduced or distributed in whole or in part to any other person without our prior written consent. This publication should not be construed as an offer or solicitation for the subscription, purchase or sale of the securities/instruments mentioned herein. Any forecast on the economy, stock market, bond market and economic trends of the markets provided is not necessarily indicative of the future or likely performance of the securities/instruments. Whilst the information contained herein has been compiled from sources believed to be reliable and we have taken all reasonable care to ensure that the information contained in this publication is not untrue or misleading at the time of publication, we cannot guarantee and we make no representation as to its accuracy or completeness, and you should not act on it without first independently verifying its contents. The securities/instruments mentioned in this publication may not be suitable for investment by all investors. Any opinion or estimate contained in this report is subject to change without notice. We have not given any consideration to and we have not made any investigation of the investment objectives, financial situation or particular needs of the recipient or any class of persons, and accordingly, no warranty whatsoever is given and no liability whatsoever is accepted for any loss arising whether directly or indirectly as a result of the recipient or any class of persons acting on such information or opinion or estimate. This publication may cover a wide range of topics and is not intended to be a comprehensive study or to provide any recommendation or advice on personal investing or financial planning. Accordingly, they should not be relied on or treated as a substitute for specific advice concerning individual situations. Please seek advice from a financial adviser regarding the suitability of any investment product taking into account your specific investment objectives, financial situation or particular needs before you make a commitment to purchase the investment product. OCBC and/or its related and affiliated corporations may at any time make markets in the securities/instruments mentioned in this publication and together with their respective directors and officers, may have or take positions in the securities/instruments mentioned in this publication and may be engaged in purchasing or selling the same for themselves or their clients, and may also perform or seek to perform broking and other investment or securities-related services for the corporations whose securities are mentioned in this publication as well as other parties generally.

Co.Reg.no.:193200032W